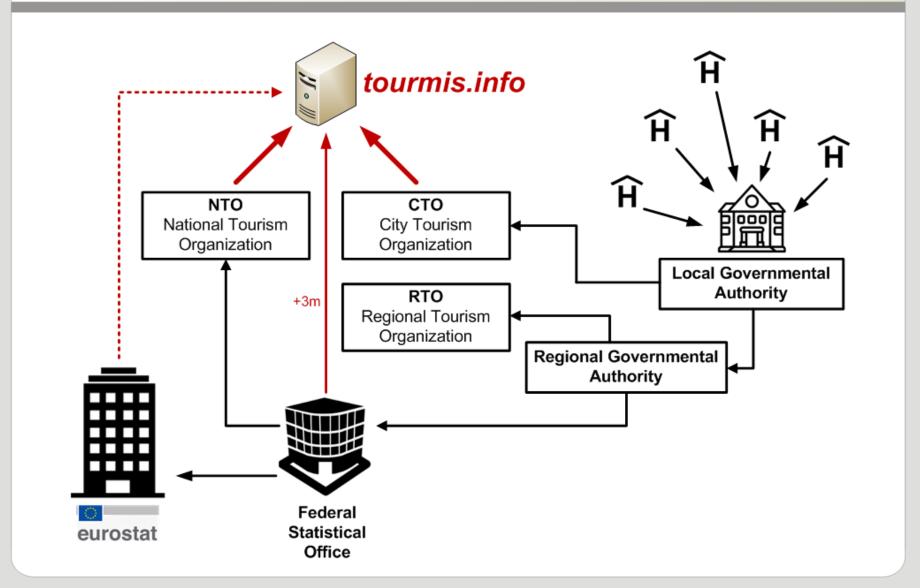
Topics



- 1. Automatic update by external databases
- 2. Introduction to basic analysis and reporting features
- 3. Measuring and benchmarking seasonality
- 4. Comparing the guest mix of destinations
- 5. Market volume and growth analysis (,Portfolio A.')
- 7. MICE database (revised) by Lidija Lalicic
- 8. Shopping barometer (ECM)
- 9. Webanalytics (revised) by Irem Önder
- 10. Analysis of tourism intensity
- 11.Travel distance estimator
- 12. Visitors to attractions and sites
- 13.MyTourMIS
- 14. Outlook (possible developments for the next years)

New: Interface to external databases







Eurostat > Industry, Trade, and Services > Tourism (Database by themes)

Annual data

- Nights spent at tourist accommodation establishments by country/world region of residence of the tourist (tour_occ_ninraw)
 - a. European countries; 57 markets; Nace_r2 = I551-I553; since 1990 => Bednights in all forms of paid accommodation (NA)
 - b. European countries; 57 markets; Nace_r2 = I551; since 1990 => Bednights in hotels and similar establishments (NG)
- Nights spent at tourist accommodation establishments (tour_occ_ninat) same as (1)?
 - a. European countries; ZZ, ZA, ZI; Nace_r2 = I551-I553; since 1990 => Bednights in all forms
 of paid accommodation (NA)
 - European countries; ZZ, ZA, ZI; Nace_r2 = I551; since 1990 => Bednights in all forms of paid accommodation (NG)
- 3. Nights spent at tourist accommodation establishments by NUTS 2 regions (tour_occ_nin2)
 - a. Cities? ZZ, ZA, ZI; Nace_r2 = I551-I553; since 1990 => Bednights in all forms of paid accommodation (NA)
 - b. Cities? ZZ, ZA, ZI; Nace_r2 = I551; since 1990 => Bednights in all forms of paid accommodation (NG)



Eurostat > Industry, Trade, and Services > Tourism (Database by themes)

Annual data

- Arrivals at tourist accommodation establishments by country/world region of residence of the tourist (tour_occ_arnraw)
 - European countries; 57 markets; Nace_r2 = I551-I553; since 1990 => Arrivals in all forms
 of paid accommodation (AA)
 - European countries; 57 markets; Nace_r2 = I551; since 1990 => Arrivals in hotels and similar establishments (AG)
- 2. Arrivals at tourist accommodation establishments (tour_occ_arnat) same as above?
 - a. European countries; ZZ, ZA, ZI; Nace_r2 = I551-I553; since 1990 => Bednights in all forms
 of paid accommodation (NA)
 - European countries; ZZ, ZA, ZI; Nace_r2 = I551; since 1990 => Bednights in all forms of paid accommodation (NG)
- 3. Arrivals at tourist accommodation establishments by NUTS 2 regions (tour_occ_arn2)
 - a. Cities? ZZ, ZA, ZI; Nace_r2 = I551-I553; since 1990 => Bednights in all forms of paid accommodation (AA)
 - b. Cities? ZZ, ZA, ZI; Nace_r2 = I551; since 1990 => Bednights in all forms of paid accommodation (AG)



Eurostat > Industry, Trade, and Services > Tourism (Database by themes)

Monthly data

- 1. Nights spent at tourist accommodation establishments monthly data (tour occ nim)
 - European countries; ZZ, ZA, ZI; Nace_r2 = I551-I553 (NA); since Jan 1990
 - b. European countries; ZZ, ZA, ZI; Nace_r2 = I551 (NG); since Jan 1990
- 2. Nights spent by non-residents at tourist accommodation establishments 1990-2011 world geographical breakdown monthly data (tour_occ_ninrmw)
- Arrivals at tourist accommodation establishments monthly data (tour_occ_arm)
 - European countries; ZZ, ZA, ZI; Nace_r2 = I551-I553 (NA); since Jan 1990
 - b. European countries; ZZ, ZA, ZI; Nace_r2 = I551 (NG); since Jan 1990
- 4. Arrivals of non-residents at tourist accommodation establishments 1990-2011 world geographical breakdown monthly data (tour_occ_arnrmw)
- Net occupancy rate of bed-places and bedrooms in hotels and similar accommodation (NACE Rev. 2, I, 55.1) - monthly data (tour_occ_mnor)



Eurostat > General and regional statistics > Urban audit (Database by themes)

Cities and greater cities

- 1. Population on 1 January by age groups and sex cities and greater cities (urb_cpop1)
 - a. DE1001V Population on the 1st of January, total

Functional urban areas

- 2. Population on 1 January by age groups and sex functional urban areas (urb_lpop1)
 - a. DE1001V Population on the 1st of January, total

.



Measuring and comparing seasonality in European destinations

Causes of seasonality in tourism



- Seasonality: The systematic intra-year variation in visitation caused by exogenous factors:
 - Natural (e.g. climate)
 - Institutional
 - caused by the markets of origin (e.g. timing of school holidays)
 - caused by the destination (e.g. regular mega-events)
 - Calendar effects (e.g. Easter)

• Problems:

- The need to optimize the use of tourism infrastructure such as roads to accommodate high flows during certain periods
- Seasonality increases the risk of high unemployment during the low seasons
- In dryer regions the issue of water scarcity is of particular concern

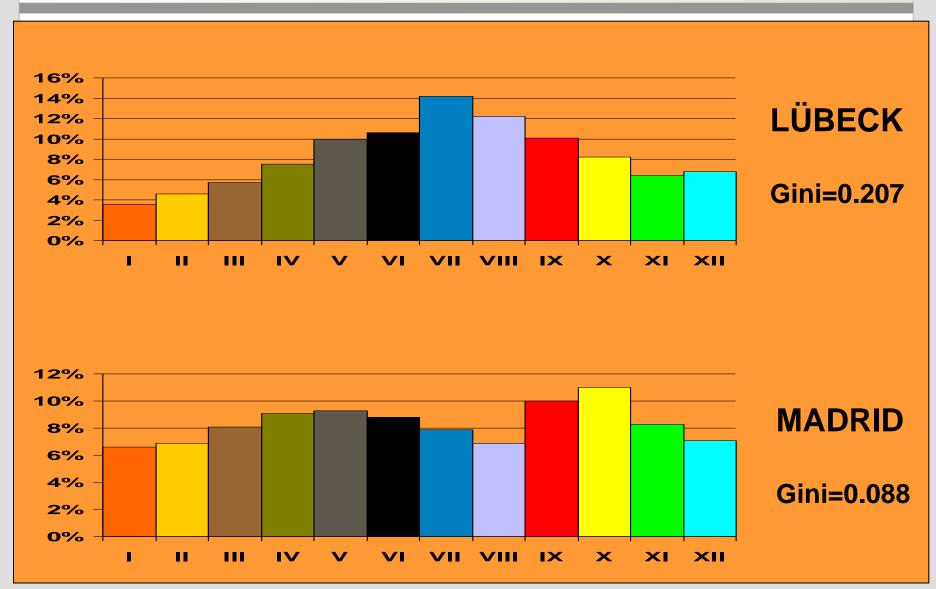
Actions to overcome seasonality



- Product
 - Development of new offers, events, packages, ...
- Pricing
 - Providing discounts for periods with less demand
- Promotion
 - When and how intensively we will promote the tourism products
- Placement
 - Which geographic region/market should be promoted
 - Which segments (e.g. young adults, families, business people)

Gini coefficient





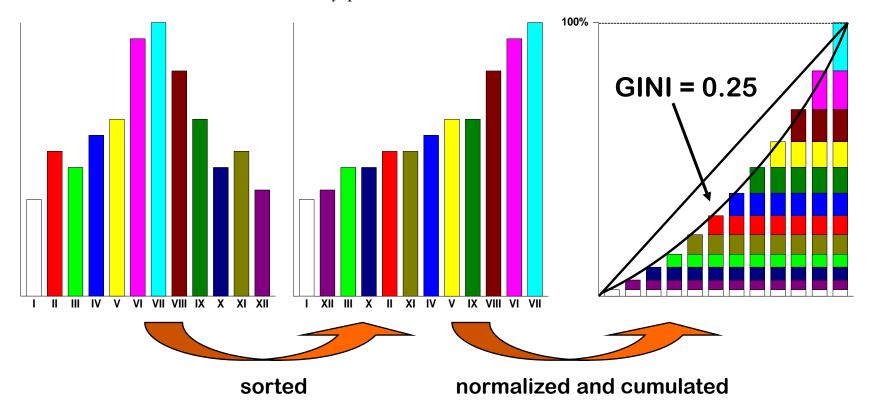
www.modul.ac.at

The Gini coefficient



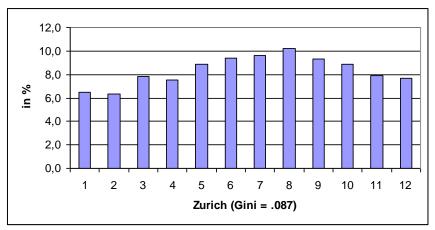
Measure of statistical dispersion. The Gini can be approximated

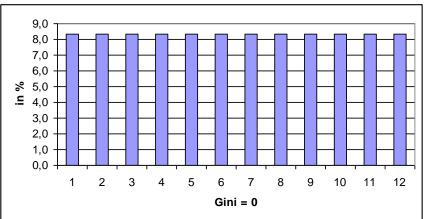
with trapezoids: $G^* = 1 - \sum_{i=1}^{12} (X_i - X_{i-1}) \times (Y_i + Y_{i-1})$

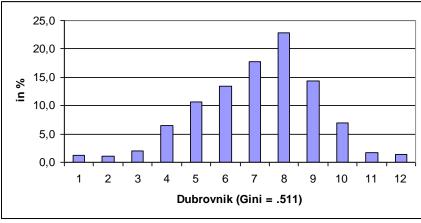


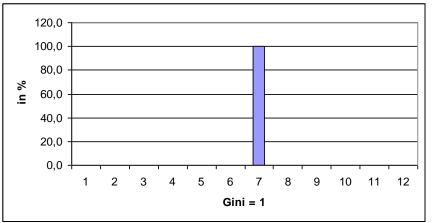
Measuring seasonality (Gini coefficient)





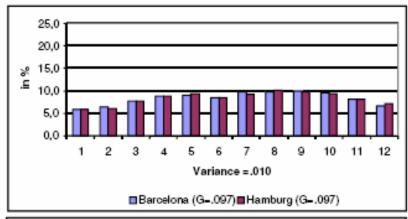


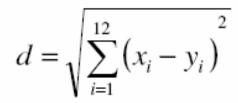




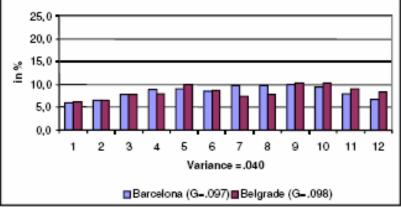
Similarity of seasonal patterns

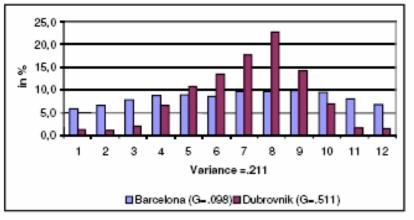






Similarity of seasonal patterns of <u>two</u> destinations. Multiple destinations?







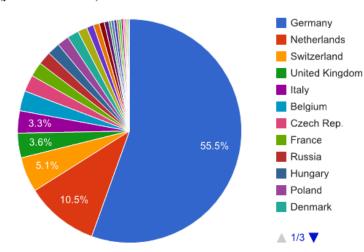
Comparing the guest mix of destinations

Diversity of guest mix



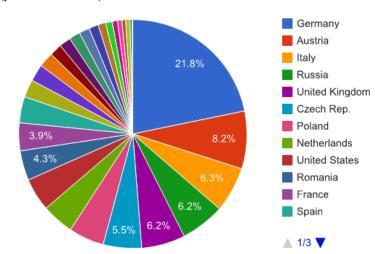
<u>Assumption</u>: A high diversity of guest mix spreads the risk of negative economic developments in single markets

Average length of stay of a market in all ETC destinations - Bednights (preferred definition) 2012



Austria (Gini = 0.792)

Average length of stay of a market in all ETC destinations - Bednights (preferred definition) 2012

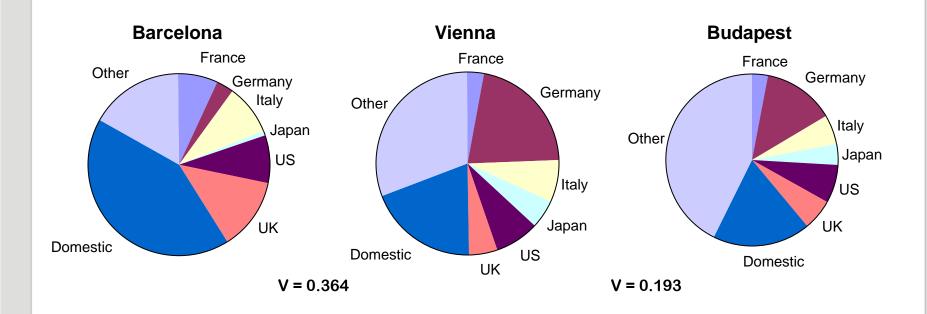


Hungary (Gini = 0.525)

Analyzing the similarity of guest mix



<u>Assumption</u>: The comparison (variance) of guest mix shares defines a destination's exposure to interregional competition





Market volume and market growth analysis

& Portfolio visualization

A common problem in marketing ...



To find the right (optimal) mix of target markets

Implications for strategic (long-term) decisions and for the budget allocation process (e.g. where should we invest?)

2 basic questions:

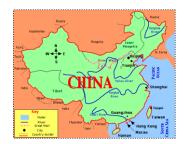
- What makes a market attractive?
- What are our chances in attracting visitors from a particular market?



What makes a market attractive?

1. Size/volume





2. Growth/Prospects





- Market volume and market growth indicators
 - # of travellers/arrivals/bednights or spendings
 - either measured at the country of origin (source market) or in all destinations (e.g. total bednights in all destinations)



What are our chances in attracting visitors from a particular market?

"Market chance indicators"

- Destination awareness
 - Knowledge, preference and sympathy towards a destination
- Relative price level
 - Comparison between prices of tourism goods and travel budget of travellers
- Level of distribution
 - Availability of a destination within the generating country's distributional system of tour operators and travel agents and online reservation systems
- Competitive pressure
 - Advertising budget invested by all competitors in a market
- Travel distance
 - Average financial input to cover travel distance



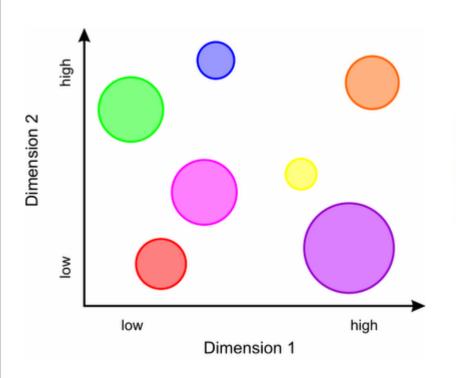
Strategic Key Performance Indicators

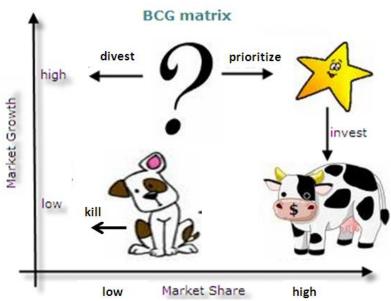
- Market volume is an absolute number describing the volume of tourism generated by a particular market
- Market growth rate is the percentage change of the market volume (in %)
- Absolute market share is the ratio when comparing the performance of a particular destination with the overall market volume (in %)
- Relative market share is the ratio of the market share of a particular destination compared to the market share of the leading destination (or the second best destination if the destination of evaluation is the market leader)
- Guest mix share (= importance value) is the proportion of bednights sold of a particular market compared to the overall number of bednights recorded in a tourism destination (in %)

Market growth-share matrix



Visualization







Examples on TourMIS

"Market volumes and shares of selected destinations"

- Regional Level
 - Portfolio analysis of Austrian provinces
- City Level
 - Portfolio analysis of cities in Europe
- National Level
 - Portfolio analysis of countries in Europe





Objective

- To shed light on the costs differential existing across cities in Europe, collecting publicly available data for a specific set of items among those commonly consumed by visitors.
- The final goal of the project is to rank destinations according to their costliness and to gain a deeper insight on visitors' perception of their experience in a city.

Problems

- What prices to collect?
- Comparability of services and a prices

Sample size

2012: 10; 2013: 38; 2014: 32; 2015: 16; 2016: 8



- Guidelines (Manual) Prices should:
 - reflect the final price (i.e. include VAT and eventual tourists taxes)
 - refer to the regular price for individual's consumption (discounts for groups or special categories are not considered)
 - are collected from businesses in the city center
 - are collected in the local currency (converted into Euro)
 - are collected at a specific time of the year, but refer to a one-year period
- The shopping bundle covers the main service categories required by tourists at the destination



- Guidelines (Manual) Prices should:
 - reflect the final price (i.e. include VAT and eventual tourists taxes)
 - refer to the regular price for individual's consumption (discounts for groups or special categories are not considered)
 - are collected from businesses in the city center
 - are collected in the local currency (converted into Euro)
 - are collected at a specific time of the year, but refer to a one-year period
- The shopping bundle covers the main service categories required by tourists at the destination



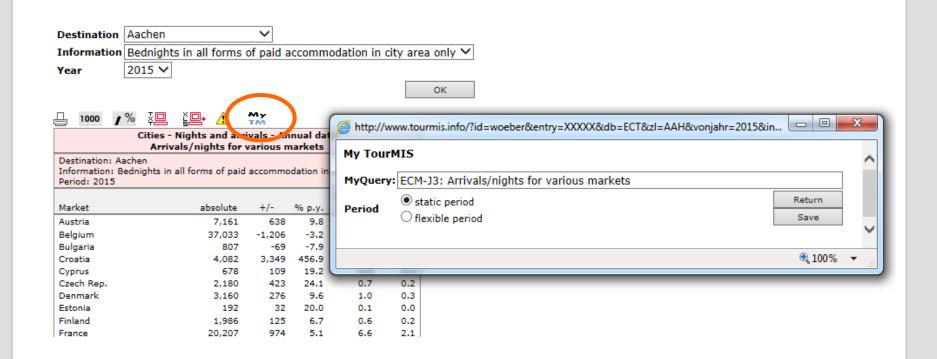
S
Ε
Ö
<u>ت</u>
9
7

Local transport	Taxi from airport to city centre (1 person including luggage)	If the city has more than one airport, the researcher has to select the airport recognized as			
	Train from airport to city centre (1 ticket, 2nd class) OR public transport bus from the airport to the city center (1 ticket, regular)	the one where the majority of international guests arrive. The name of the airport has to be specified in the notes.			
	1 day ticket for the local public transport				
Food and Beverage	Price for a business lunch of 3 courses, no drinks, in the restaurant of a 4-star hotel in the city centre	The restaurant can be part of one of the hotels contacted for the room rates.			
	Price for a dinner of 3 courses, no drinks, in the restaurant of a 4-star hotel in the city centre				
	Price of a classic pizza, Margherita with 2 toppings, for 1 person	Price collected at a Pizza Hut in the city centre			
	A Coke, 0,33 I, in a Pizza Hut restaurant in the city centre	If a 0,33 I Coke is not available, the price should refer to a medium size Coke (or other soft-drink).			
	A Beer, 0,33 l, in a Pizza Hut restaurant in the city centre	If a 0,33 l beer is not available, the price should refer to a medium size beer.			
	Big Mac meal at McDonalds in the city center	The price refers to a Big Mac menu, including 1 Big Mac, french fries and one drink at a regular price (no special offers)			
	Espresso in the lobby bar of a 4-star hotel	The bar can be part of one of the hotels contacted for the room rates.			
Entertainm ent	Regular price for 1 ticket for the opera, 1 adult, no reductions.	The opera should be a classical piece. The seat should be in the parterre, 5th row in the middle.			
	Regular price for 1 ticket for a classical concert, 1 adult, no reductions.	The seat should be in the parterre, 5th row in the middle. If the concert takes place in different venues, select the price which represents the average between the different venues.			
	Regular price for the entrance to the biggest/main museum (permanent collection), for 1 adult, no reductions.	The price should refer to the regular entrance fee and should not be collected on days with special offers.			
	Regular price of 1 ticket for the hop-on hop-off sightseeing bus, 1 adult, no reductions	If the hop-on hop-off bus is not available, another similar sightseeing tour (e.g. tourist train) can be used and specified in the notes.			
	Zoo, entrance of 1 adult, no reductions.	If the zoo is not available a similar attraction can be used (e.g. Tropicario, Mini Europe).			



MyTourMIS





~ 80 users are currently using MyTourMIS

MyTourMIS: MyQuery



Setting: ,flexible period'

Today: September 11, 2014

Table 1: Juli 2014

Table 2: 2001 – 2012

Table 3: January 2011 – August 2014

Some day in the future: e.g. November 2014

September 2014

2001 - 2012

January 2011 – October 2014



Travel Distance Estimator

Extending the travel distance estimator



Objectives:

- 1. Analysis of market chances
- 2. Monitoring and comparing different forms of means of transportation (airline dependency)
- 3. Estimating CO2 emissions

Proposing new tables



Drafting a new table Example: Average length of stay

Suggested label of table: Average length of stay in one ETC destination ¶

Destination = < to-be-selected>¶

Type of Accommodation = < to be selected > ¶

Period=mm1/yy1--mm2/yy2-<to-be-selected>¶

¶

Ħ	Arrivals¤		Bednights¤			Avg-Length-of-Stay¤		Ħ	
Ħ	mm1/yy1¶	mm1/(yy1-1)¶	%·p.y.¤	mm1/yy1¶	mm1/(yy1-1)¶	%·p.y.¤	mm1/yy1¶	mm1/(yy1-1)	٩¤
	-¶	-¶		-¶	-¶		-¶	-¶	
	mm2/yy2¶	mm2/(yy2-1)¶		mm2/yy2¶	mm2/(yy2-1)¶		mm2/yy2¶	mm2/(yy2-1)	٩
	(absolute)¤	(absolute)¤		(absolute)¤	(absolute)¤		(days)¤	(days)¤	
Market-A¤	Ħ	ŭ	Ä	Ä	ŭ	Ä	¤	¤	Ħ
¤	Ħ	Ħ	Ä	Ä	ŭ	ŭ	Ä	Ħ	Ħ
Market-Z¤	Ħ	Ħ	ŭ	ŭ	ŭ	ŭ	Ä	Ħ	ŭ

Submit to tourmis@modul.ac.at

Outlook



- MICE: Additional tables and graphs
- Improving the travel distance estimator
- Sharing data on tourism expenditures
- Forecasting
- Updating TourMIS Manual
- Additional languages (French, Spanish, Chinese?)
- "How-to-use" TourMIS videos
- Additional external databases import opportunities
- APIs (e.g. TO's dashboards)



Summary and Feedback

Thank you!